

WINCHESTER PUBLIC SCHOOLS

OUR MISSION

We ensure students have the knowledge, skills and dispositions necessary to embrace rigorous challenges, navigate personalized pathways, and enrich their civic communities.

FY24 PROPOSED BUDGET



DEMOGRAPHICS



4.277 STUDENTS



823 EMPLOYEES



563 INSTRUCTIONAL

TEACHER SALARY BENCHMARKS

Years of Experience	Fiscal Year 2018	Example FY24 with 7% Increase	% increase
0	\$41,400	\$51,681	25%
5	\$45,136	\$55,012	22%
10	\$46,227	\$60,990	32%
15	\$50,062	\$63,091	26%
20	\$54,479	\$66,969	22%
25	\$57,532	\$72,095	25%
30	\$61,668	\$77,267	25%

\$3.2 million

additional funds from city council will fund...

5%

cost of living increase for all employees

2%

additional pay increase for teachers 10%

health insurance increase

\$400k

utilities increase

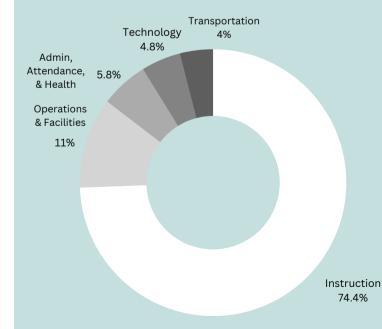


\$60k

supplies increase



FY24 OPERATING EXPENSES

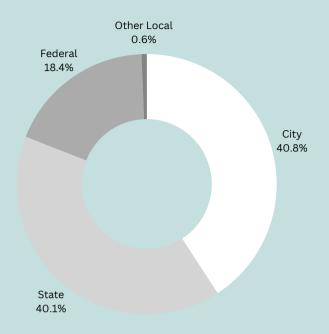




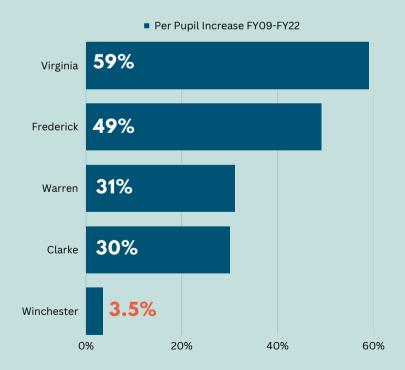
80% of the Operating Budget funds salary and benefits for WPS employees

FY24 REVENUE

Total Budget: \$102,921,589



Regional and State Comparative Per Pupil Increase Since FY09

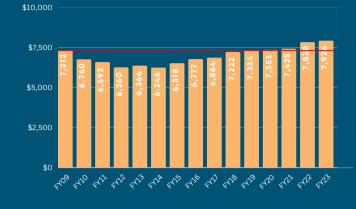


Winchester Public Schools

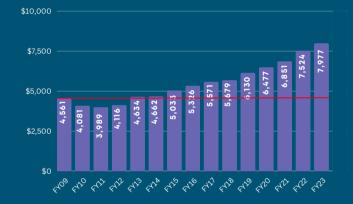


Historical Local vs State Per Pupil Funding

Per Pupil Expenditure by Local Revenue



Per Pupil Expenditure by State Revenue





DID YOU KNOW?

77%

OF WPS STUDENTS QUALIFY FOR FREE AND REDUCED MEALS



WPS HAS THE

5th
HIGHEST PERCENTAGE
ENGLISH LANGUAGE LEARNER
POPULATION IN VIRGINIA